

# **ML 5113 PANEL INDICATORS**

#### **FEATURES**

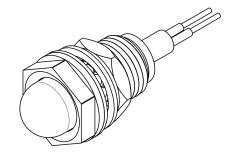
- > Wide viewing angles
- > Multiple colors available
- > High intensity LED
- > Sealed to IP68 Standard
- > Voltage options (See Chart)
- > Industrial/external Applications
- > Panel-suitable mounting
- > Internal reverse protection diode fitted in all models
- > Internal potting for protection
- > Suitable for harsh environmental applications
- > PTFE panel seal

Colors	Color Code
Red	R
Yellow	Υ
Green	G
Blue	В
Cool White	С

Customized versions available upon request.

PROPERTIES				
Material				
Housing	Black Anodized Aluminum (Marine grade 40 microns)			
Hex Nut	Nickel Plated	Nickel Plated Brass		
Lock Washer	Spring Steel			
Terminal	Wire Leads			
	Wire Length (Inches)			
	WL	6		
	wx	39		
Mounting Hole	Ø 0.335			
Min. Panel Thickness	0.06			
Weight	10 grams			
Operational Temp.	-40°C to 75°C			
Storage Temp.	-40°C to 100°C			
Color Diffused Lens				

ENVIRONMENTAL SPECIFICATIONS				
Vibration	.06" D.A. or 20G peak, whichever is less, 10 Hz to 2 kHz, MIL-STD-202,Method 204, Test Condition D			
Shock	100G'S MIL-STD-202, Method 213, Test Condition I			
Moisture Resistance (Humidity)	MIL-STD-202, Method 106			
Barometric Pressure (Reduced)	100,000 ft. MIL-STD-202, Method 105, Test Condition D			
Salt Atmosphere	MIL-STD-202, Method 101, Test Condition B			



The ML 5113 Panel Indicators are rugged durable LED indicators that are suitable for panel mounting. These indicators are IP68 sealed for external functionality and feature internal potting for vibration control and durability to withstand industrial applications. IP68 for continuous immersion up to 10m for marine applications. Indicators meet specific military specifications listed in data sheet. These indicators come in a variety of colors. Indicators used in a variety of applications. Wires come in short and extended length applications. Refer to the product specifications for additional details.

L3Harris.com

### **ELECTRO-OPTICAL SPECIFICATIONS**

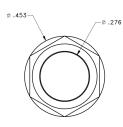
# ELECTRICAL SPECIFICATIONS

Typical Voltage (Vdc) @ 20mA	
(2.0 - 3.4)	

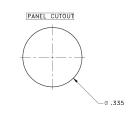
CHARACTERISTICS		ML5113-()-D-()					
	Voltage (Vdc) Typical	Current (mA) Typical	Red	Yellow	Green	Blue	Cool White
Typical Luminous Intensity (mcd)	2.0 – 3.4	20	458	440	2157	452	1359
Typical Wavelength (λρ)	(2.0 - 3.4)	(20)	625	590	520	470	SEE BELOW
TVPYCAL ENTSSTON COOL WHITE							

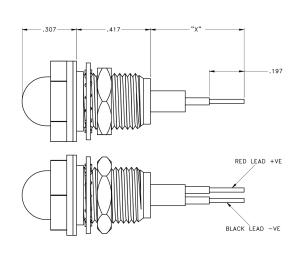
	TYPICAL EMISSION COOL WHITE			
	X	0.275	0.280	0.290
	Υ	0.270	0.280	0.300
Max. Power Dissipation		75 mW		

### **DIMENSIONS (INCHES)**



Wire Length/Termination (Inches)		
WL	6	
WX	39	





## ML 5113 ORDERING INFORMATION

FAMILY SERIES – COLOR – D – TERMINATION – VOLTAGE ML5113–()–D–()–()				
Model No.	Color	Voltage		
ML5113-R-D-WL-20	Red	20		
ML5113-Y-D-WL-20	Yellow	20		
ML5113-G-D-WL-20	Green	20		
ML5113-B-D-WL-20	Blue	20		
ML5113-C-D-WL-20	Cool White	20		
ML5113-R-D-WX-20	Red	20		
ML5113-Y-D-WX-20	Yellow	20		
ML5113-G-D-WX-20	Green	20		
ML5113-B-D-WX-20	Blue	20		
ML5113-C-D-WX-20	Cool White	20		

LABELING INFORMATION			
Laser etch case	ML5113		
Laser etch date code	YYWW		
Label ESD BAG:	Example:		
Cage code	10236		
Model number	ML5113-R-D-WL-20		
Date code (YYWW)	2032		

### ML 5113 Panel Indicators

© 2021 L3Harris Technologies, Inc. | 07/2021

Refer to your Trade Compliance Lead or Empowered Official for exact disclaimer language.

L3Harris Technologies is an agile global aerospace and defense technology innovator, delivering end-to-end solutions that meet customers' mission-critical needs. The company provides advanced defense and commercial technologies across air, land, sea, space and cyber domains.

