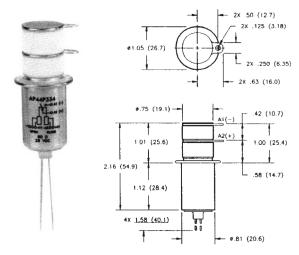
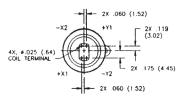


AP44P — 15 Amps

Product Facts

- 15 A make and break @ 270 Vdc
- 45 A carry
- 60 A overload rating
- Ideal for high voltage applications from 28 to 270 Vdc
- Latching actuator for low power consumption
- 2000 V isolation across open contacts
- Small size and weight
- Space-rated version built in accordance with customers SCD
- Meets many requirements of MIL-PRF-32085





Product Specifications Contact Arrangement —

SPST Latching

Contact Form — P

Rated Resistive Load @ 270 Vdc —

15 A

Continuous Current Carry, Max. —

Overload @ 270 Vdc — 60 A

Contact Resistance, Max. —

10 mohm

Dielectric at Sea Level -

Coil to Case — 500 Vrms All Other Points — 2.000 Vrms Shock, 11ms, 1/2 Sine (Peak) —

Vibration, Sinusoidal

(55-2000 Hz, Peak) — 15 g** Operating Ambient Temperature

Range — -55°C to +85°C

Load Life @ 270 Vdc, Min. — 5,000 cycles

Operate Time,

Excluding Bounce, Max. — 2 ms **Release Time, Max.** — N/A

Bounce Time, Max. — 3 ms

Latch/Reset Time, Including Bounce, Max. — 5 ms

Insulation Resistance @ 500 Vdc,

Min. — Initial — 100 mohm

End of Life — 50 mohm

Weight, Nominal — 43 gram (1.5 oz.)

Notes:

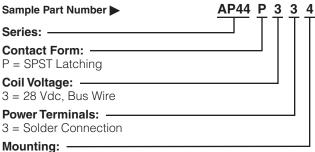
*The load terminals should always be connected as follows: Common Contact +; Other Contact -.

Coil Data

AP44P	28 Latching
Latch, Max.	22 Vdc
Reset, Max.	22 Vdc
Coil Resistance (±10%)	80 Ω

Coil resistance rated at 25°C

Ordering Information



For factory-direct application assistance, dial 800-253-4560, ext. 2055, or 805-220-2055.

4 = Standard

www.te.com