### PUSHBUTTON SWITCHES Series - 8870, 8809

## Special Designed Pushbutton Switches

FEATURES SPECIFICATIONS			CURRENT RATINGS					
All switches employ momentary action	<ul> <li>MS approved and QPL'd to MIL-PRF-8805</li> <li>Temperature Range: -40°F to +185°F (-40°C to +85°C)</li> <li>Life: 20,000 operations at rated load 50,000 operations mechanical life</li> </ul>	Catalog Number	28VDC			115VAC 60 or 400Hz		
Foot or hand operation designs Plunger has ice and mud scraper Mechanical lock on 8909K559			Resistive Load	Inductive Load	Lamp Load	Resistive Load	Inductive Load	Lamp Load
<ul> <li>Mechanical lock has spring loaded release design</li> <li>Logic to power switching load capability</li> </ul>		8870K2	25	10	4	15	7.5	2
		8870K3	25	10	4	15	7.5	2
		8870K4	25	10	4	15	7.5	2
		8870K5	25	10	4	15	7.5	2
		00001/550						

#### **SELECTION TABLE**











8909K559

	Circuit Arrangement					
Poles and Throw	Normal	Depressed	Mounting	Features	Government Part Number	Catalog Number
					M8805/55-001	8870K2
1 P.S.T.	OFF	ON*	Flush <sup>②</sup>	Microphone PB Switches	M8805/55-002	8870K3
				Foot Operated	M8805/55-003	8870K4
					M8805/55-004	8870K5
2 P.S.T.	OFF	ON*	Flush <sup>©</sup>	Roller Operated	_	8909K559 <sup>①</sup>

<sup>\*</sup> Momentary contact.

#### OPTIONS/ACCESSORIES

- Terminal screws furnished assembled
- Double throw contacts 8870
- Special marking

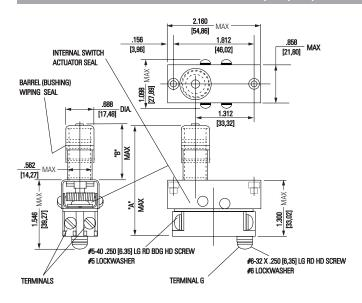


 $<sup>^{\</sup>scriptsize \textcircled{1}}\textsc{Electrical}$  life of 8909K559 is 12,000 operations.

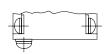
 $<sup>\</sup>ensuremath{^{\textcircled{2}}}$  See page B25 for mounting data.

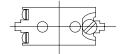
# PUSHBUTTON SWITCHES Special Designed Pushbutton Switches

#### APPROXIMATE DIMENSIONS - 8870K2, K3, K4, K5

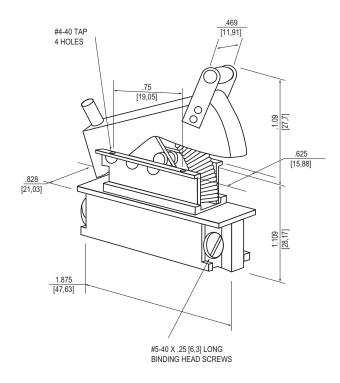


8870K5	2.968	1.660	6-32 UNC-2B
8870K4	2.218	.910	6-32 UNC-2B
8870K3	2.968	1.668	6-40 UNF-2B
8870K2	2.218	.910	6-40 UNF-2B
CAT.NO.	А	В	INSERT & NUT THREAD





#### **APPROXIMATE DIMENSIONS - 8909K559**



**STANDARD** 0.00 = inches [0,0] = mm

Dimensions for reference only.

