FUSE-LITE SERIES 70H

RED

AMBER

GREEN

BLUE

WHITE

115 V. FUSE

PARALLEL LAMP CIRCUIT

ISOLATED LAMP CIRCUIT


> 28 V. LAMP

DC LINE 2 FUSE OPEN

SPARE 5 AMP

10 AMP POWER SPARE 10 AMP

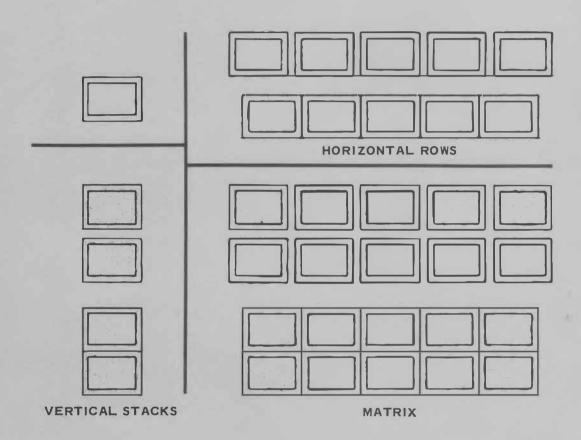
MASTER SPECIALTIES SERIES 70H LINDICATING





Unlimited Mounting Arrangements

Designers are afforded infinite flexibility in panel layout arrangements. The units may be mounted singularly with no limitation as to room required between other associated equipment. Vertical stacks or horizontal rows are readily accomplished and allow single elongated panel cutouts rather than individual cutouts for each unit. Any unit within a group may be installed or removed without the necessity of disturbing adjacent units. The unit has the further capability of being mounted in matrices.




UNIQUE MOUNTING HAS NO LOOSE HARDWARE

The mounting is designed as an integral part of the main housing and consists of special mounting sleeves located in opposite corners. Removing the front end assembly gives access to the screw heads which cam the mounting sleeves in position to contact the rear of the panel. Hard mounting is attained, yet no screw heads show from the panel front; there is no loose or special mounting hardware; and the mounting is completely contained within the outline dimensions of the unit's front face.



1. PASS UNIT THROUGH PANEL



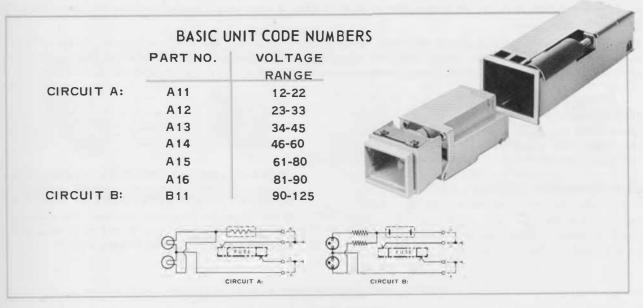
2. TIGHTEN MOUNTING SCREWS



3. POSITIVE HARD MOUNT



Ordering Information



UNITS MEET MIL-F-19207

The completed unit meeting the requirements of MIL-F-19207 may be ordered. The table below shows a cross reference of the Military Specification part number, fuse holder style and Master Specialties part number. The Military Specification

does not include lamps, except circuit B11, and engraving. These items must be ordered separately.as specified on page 6. Due to the long life rating on the neon lamps used in Circuit B, the lamps are permanently installed in the lamp holder assembly.

UNIT CODE NUMBERS PER MIL-F-19207/32 AND /33

MILITARY PART NUMBER	FUSEHOLDER STYLE	VOLTAGE RANGE (volts)	MSC PART NUMBER
M19207/32-0001	FHL48U-1	12–22	70HA11J2
M19207/32-0002	FHL48U-2	23-33	70HA12J2
M19207/32-0003	FHL48U-3	34-45	70HA13J2
M19207/32-0004	FHL48U-4	46-60	70HA14J2
M19207/32-0005	FHL48U-5	61-80	70HA15J2
M19207/32-0006	FHL48U-6	81-90	70HA16J2
M19207/33-0001	FHL49U	90-125	70HB11J3

Removable Display Screen and Filter

The display screen is securely held to the front-end assembly by mating slides and may be removed by sliding the screen off the assembly. This allows replacement of the screen or the filter which is held captive between the screen and front-end assembly. For identification of the protected circuit, the display screen may be engraved so that the inscription is readable either before and during illumination.







General Offices and Plant Facilities in Costa Mesa, California





MASTER SPECIALTIES COMPANY

General Offices and Manufacturing Facilities: 1640 Monrovia, Costa Mesa, California 92627 • Phone (Area Code 714) 642-2427 • TELEX 678-433

REGIONAL OFFICES AND DISTRIBUTORS THROUGHOUT THE UNITED STATES, CANADA AND EUROPE

OCLC 0683 PRINTED IN U.S.A.